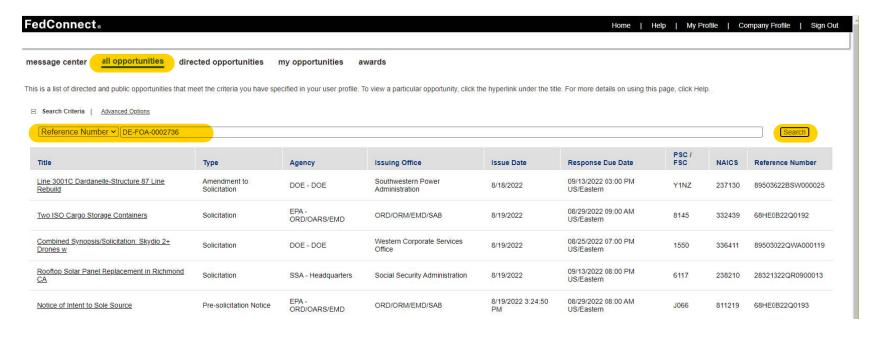
HOW TO SUBMIT APPLICATION IN FEDCONNECT FOR 40101(D) GRID RESILIENCE GRANT PROGRAM

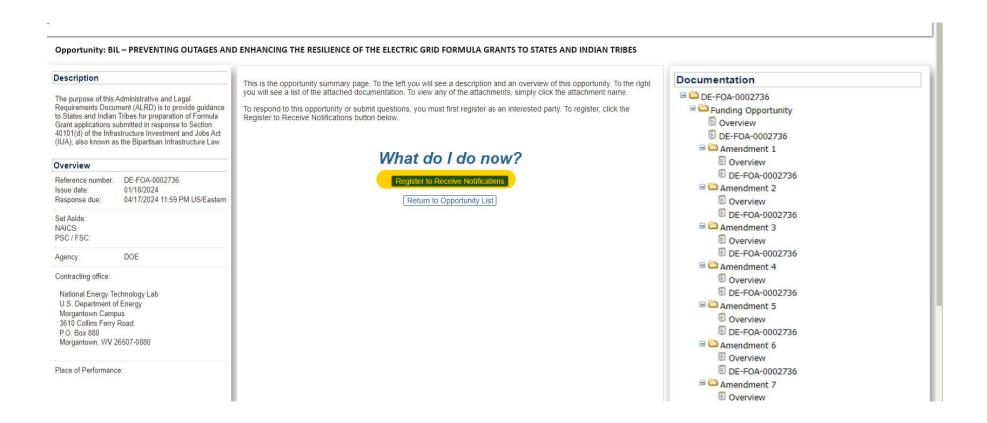
- Step 1. Create an account on www.fedconnect.net. You will need an Active SAM registration and your UIE (formerly DUNS) number.
- Step 2. Login to FedConnect with your new or existing account credentials.
- Step 3. Under Search Criteria Select **Reference Number** from the **drop down** box and type **DE-FOA-0002736** into the search bar, then hit "Search". You can also search by **Title** using the word **RESILIENCE**.



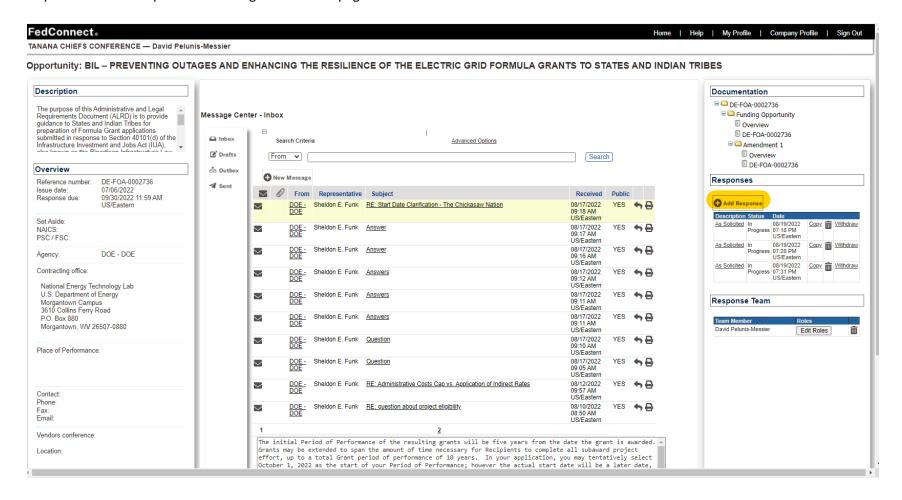
Step 4. Click the opportunity link for BIL – PREVENTING OUTAGES AND ENHANCING THE RESILIENCE OF THE ELECTRIC GRID FORMULA GRANTS TO STATES AND INDIAN TRIBES



Step 5. Click The blue button in the center of the screen: "Register to Receive Notifications"



Step 6. Click "Add Response" on the right side of the page



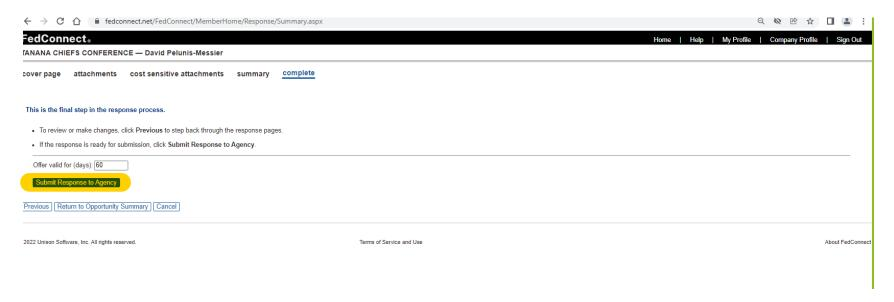
Step 7. Add documents in the attachments tab by clicking the "Attach" paperclip and selecting files. You will need to type in file name again according to naming convention below for each upload.



Step 8. Add the six attachments listed below with the **naming convention shown here**, replacing "Applicant Name" with the name of your Tribe. There may be additional documentation like a Cost Match Commitment Letter or documents pertaining to a consortium application

Component	Format	File Name	Example File Name
SF-424	Form (PDF)	Applicant Name SF424	Native Village of Afognak SF424.pdf
Program Narrative	Word or PDF	Applicant Name Program Narrative	Native Village of Afognak Program Narrative.doc
Environmental Questionnaire	PDF	Applicant Name Env	Native Village of Afognak Env.pdf
SF-LLL Disclosure of Lobbying Activities	Form (PDF)	Applicant Name SF-LLL	Native Village of Afognak SF-LLL.pdf
Head of Government Letter or Tribal Council Resolution	PDF	Applicant Name Head of Government OR Applicant Name Tribal Council Resolution	Native Village of Afognak Head of Government.pdf OR Native Village of Afognak Tribal Council Resolution.pdf
Pre-Award Information Sheet	Word	Applicant Name Pre-Award Info	Native Village of Afognak Pre-Award Info.doc

Step 9. Once all of the files are uploaded, review information on summary tab. Then go to the "complete" tab at the far right of the upper bar of options and hit the "Submit response to Agency" Button



Step 10. Give yourself a pat on the back and go grab a cup of coffee – the federal government will now give your tribe funding to improve the grid resiliency of your community. Nice work!